

HIGH POWER LASER

ALC-1470-4500-CB

The C-mount is an ideal component for quick prototyping and laboratory setups. However, the maximum output power is typically limited by the inherently sub-optimal heat dissipation properties of the C-mount itself.


Please contact us to discuss the best package option for your application.

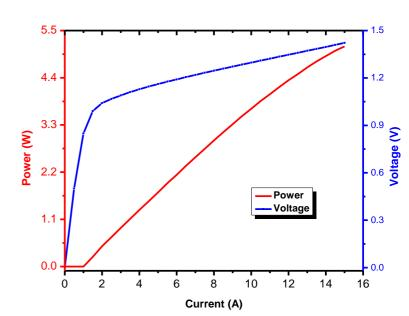
Applications

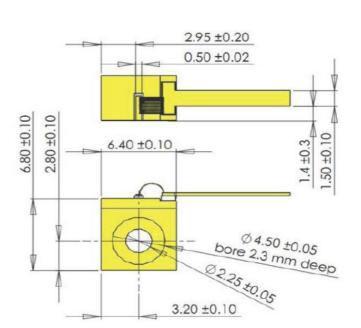
- Medical
- Solid State Laser Pumping

Specifications

Optical Parameters	Units	
Center Wavelength	nm	1470
Wavelength Tolerance	nm	±15
Spectral Width (FWHM)	nm	13
Wavelength Temp. Coefficient	nm/°C	0.38
Output Power	W	>4.5
Operating Current	Α	14.5
Operating Voltage	V	<1.5
Threshold Current	Α	1.0
Emitter width	μm	125
Beam divergence fast axis, FWHM	degrees	35
Beam divergence slow axis, FWHM	degrees	11









These components do not comply with the Federal Regulations (21 CFR Subchapter 1) as administered by the Center for Devices and Radiological health.

Purchaser acknowledges that his/her products must comply with these regulations before they can be sold.

Akela laser Corporation reserves right to change any specifications.