


## PLD-70 Series: 915-975 nm, 60 W

## Multi-mode Fiber-coupled Diode Lasers





### **Applications**

- Amplifier Pumping
- Laser Pumping
- ▶ Graphic Arts / Printing
- **▶** Illumination
- ▶ Direct Diode Lasers
- ▶ Material Processing
- ▶ Medical & Dental
- ▶ Photovoltaics

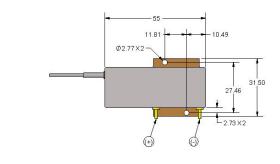


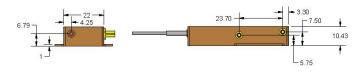
### **Features**

- ▶ 915, 940, 975 nm Center Wavelengths
- ▶ 60 W Output Power
- ▶ High Reliability
- ▶ Robust Compact Package
- ► Wavelength Stabilization and Dichroic Options at 975 nm
- ► 0.13 NA into 105 or 110 µm Fiber Core Diameter

IPG Photonics' PLD-70 Series fiber-coupled diode lasers provide up to 60 W of output power within 0.13 NA. PLD-70 diode options include 105  $\mu m$  or 110  $\mu m$  fiber core diameter, and center wavelength at 915 nm, 940 nm or 975 nm. Wavelength stabilization and dichroic options are also available at 975 nm.

IPG's best-in-class diode technology offers an ideal combination of power, reliability and form factor. We manufacture to rigorous telecom-grade standards in the world's largest high power diode fab. Each wafer is individually qualified, which sets IPG apart from alternative industrial pump products using short-lived diode bars and bar-stack technologies. PLD-70 diode lasers are preferred for fiber amplifier and laser pumping, material processing, and direct diode applications.





The Power to Transform®



# PLD-70 Series: 915-975 nm, 60 W

# Multi-mode Fiber-coupled Diode Lasers

Optical Characteristics <sup>1</sup>	PLD-70	PLD-975-70-WS
Center Wavelength, nm	915, 940, 975	975
Center Wavelength Tolerance, nm	± 3	± 0.5
Output Power, W	61	57
Spectral Width (FWHM), nm		5
Slope Efficiency, W/A	5	4.7
Conversion Efficiency, %	53	49
Threshold Current (I <sub>TH</sub> ), A		0.7
Operating Current (I <sub>OP</sub> ), A		12
Forward Voltage, V		9.57
Recommended Case Temperature, °C		25
Wavelength Shift with Temperature, nm/°C	0.35	< 0.01
Wavelength Shift with Operating Current, nm/A	< 1.2	< 0.1

<sup>&</sup>lt;sup>1</sup>Typical performance data measured at 12A, 25°C.

#### **Fiber Characteristics**

Fiber Core Diameter, μm	105 or 110 options available
Fiber Cladding Diameter, μm	125
Fiber Buffer Diameter, μm	250
Beam Numerical Aperture (90% power)	0.13
Fiber Length, m	0.75 - 1.2
Minimum Fiber Bend Radius, mm	30

#### **Maximum Ratings**

Operating Current (I <sub>op</sub> ), A	12
Reverse Voltage, V	2.5
Case Temperature, °C	5 to 70
Storage Temperature, °C	-30 to 70
Lead Soldering Temperature (10 s max) °C	300
Relative Humidity, %	85

+1 (205) 307-6677

sales.us@ipgphotonics.com

#### www.ipgphotonics.com

Legal notices: All product information is believed to be accurate and is subject to change without notice. Information contained herein shall legally bind IPG only if it is specifically incorporated into the terms and conditions of a sales agreement. Some specific combinations of options may not be available. The user assumes all risks and liability whatsoever in connection with use of a product or its application. IPG, IPG Photonics, The Power to Transform and IPG Photonics' logo are trademarks of IPG Photonics Corporation. © 2015 IPG Photonics Corporation. All rights reserved.



The Power to Transform®