

# SLD302V

# 200mW High Power Laser Diode

#### Description

The SLD302V is a gain-guided, high-power laser diodes fabricated by MOCVD.

MOCVD: Metal Organic Chemical Vapor Deposition

#### Features

- High power Recommended power output Po = 180mW
- Low operating current

#### Applications

- Solid state laser excitation
- Medical use

#### Structure

GaAlAs double-hetero-type laser diode

#### **Operating Lifetime**

MTTF 10,000H (effective value) at Po = 180mW, Tc = 25°C

#### Absolute Maximum Ratings (Tc = 25°C)

<ul> <li>Optical power output</li> </ul>	Pomax	200	mW
<ul> <li>Reverse voltage</li> </ul>	Vr LD	2	V
	PD	15	V
<ul> <li>Operating temperature</li> </ul>	Topr	-10 to +50	°C
<ul> <li>Storage temperature</li> </ul>	Tstg	-40 to +85	°C

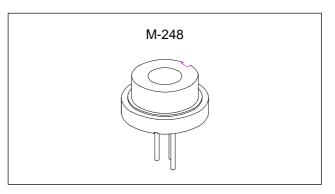
#### Warranty

This warranty period shall be 90 days after receipt of the product or 1,000 hours operation time whichever is shorter.

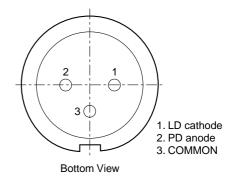
Sony Quality Assurance Department shall analyze any product that fails during said warranty period, and if the analysis results show that the product failed due to material or manufacturing defects on the part of Sony, the product shall be replaced free of charge.

Laser diodes naturally have differing lifetimes which follow a Weibull distribution.

Special warranties are also available.



#### **Pin Configuration**



Sony reserves the right to change products and specifications without prior notice. This information does not convey any license by any implication or otherwise under any patents or other right. Application circuits shown, if any, are typical examples illustrating the operation of the devices. Sony cannot assume responsibility for any problems arising out of the use of these circuits.

#### **Electrical and Optical Characteristics**

(Tc: Case temperature, Tc = 25°C)

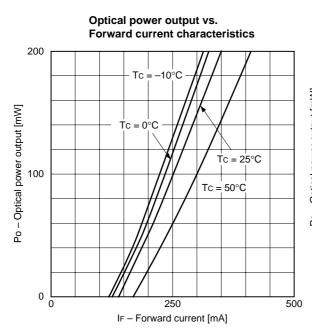
Item		Symbol	Conditions	Min.	Тур.	Max.	Unit
Threshold current		lth			150	200	mA
Operating current		Іор	Po = 180mW		350	500	mA
Operating voltage		Vop	Po = 180mW		1.9	3.0	V
Wavelength*1		λρ	Po = 180mW	770		840	nm
Monitor current		Imon	Po = 180mW VR = 10V		0.3		mA
Radiation angle	Perpendicular	θ⊥	Po = 180mW		28	40	degree
(F. W. H. M.*)	Parallel	θ//			12	17	degree
Positional accuracy	Position	ΔΧ, ΔΥ	• Po = 180mW			±50	μm
	Angle	$\Delta \phi \perp$				±3	degree
Differential efficiency		ηD	Po = 180mW	0.65	0.9		mW/mA

\* F. W. H. M. : Full Width at Half Maximum

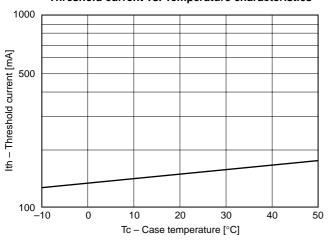
## \*1 Wavelength Selection Classification

Туре	Wavelength (nm)	
SLD302V-1	785 ± 15	
SLD302V-2	810 ± 10	
SLD302V-3	830 ± 10	
Туре	Wavelength (nm)	
SLD302V-21	798 ± 3	
SLD302V-24	807 ± 3	
SLD302V-25	810 ± 3	

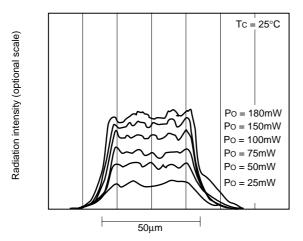


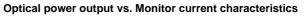


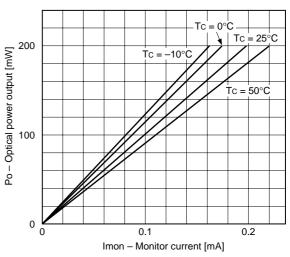




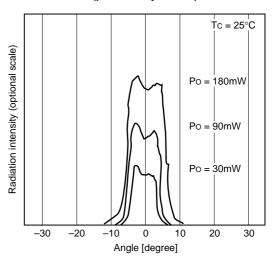
Power depecdence of near field pattern



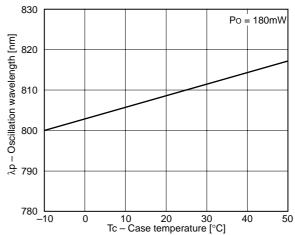


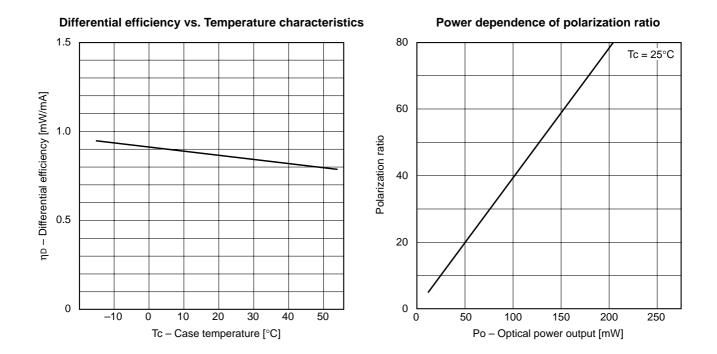


Power dependence of far field pattern (parallel to junction)



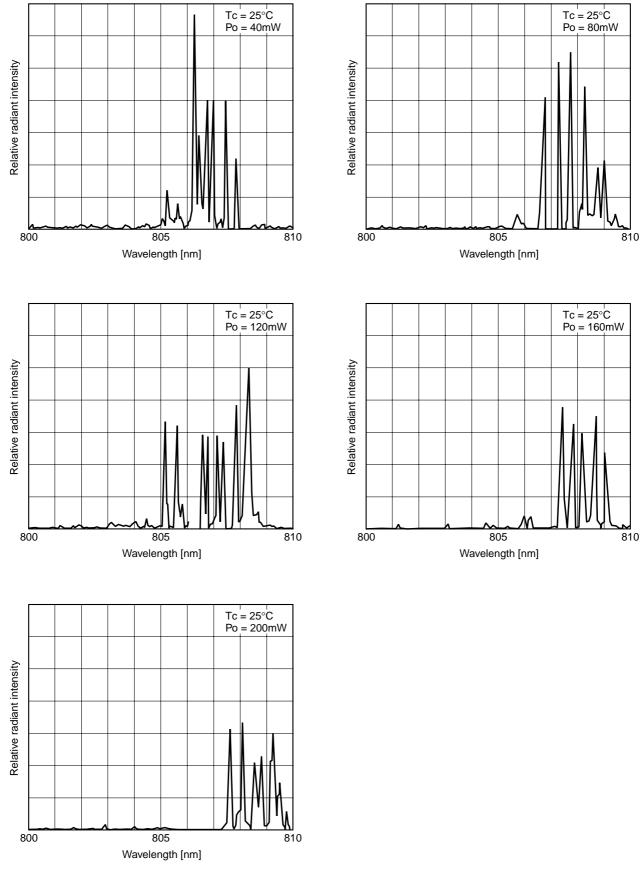
Oscillation wavelength vs. Temperature characteristics



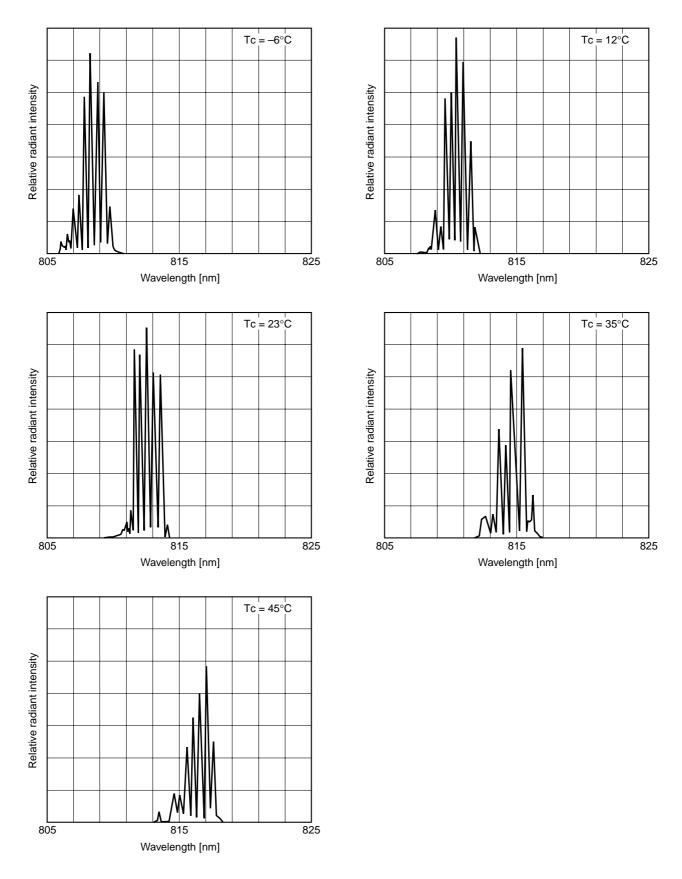


#### - 4 -

#### Power dependence of wavelength



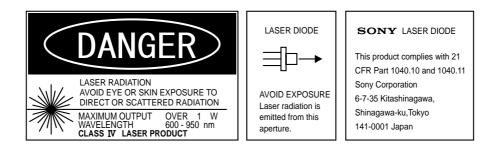
### Temperature dependence of wavelength (Po = 180mW)



#### **Notes on Operation**

Care should be taken for the following points when using this product.

(1) This product corresponds to a Class 4 product under IEC60825-1 and JIS standard C6802 "Laser Product Emission Safety Standards".



#### (2) Eye protection against laser beams

Take care not to allow laser beams to enter your eyes under any circumstances.

For observing laser beams, ALWAYS use safety goggles that block laser beams. Usage of IR scopes, IR cameras and fluorescent plates is also recommended for monitoring laser beams safely.

(3) Gallium Arsenide

This product uses gallium arsenide (GaAs). This is not a problem for normal use, but GaAs vapors may be potentially hazardous to the human body. Therefore, never crush, heat to the maximum storage temperature or higher, or place the product in your mouth.

In addition, the following disposal methods are recommended when disposing of this product.

- 1. Engaging the services of a contractor certified in the collection, transport and intermediate treatment of items containing arsenic.
- 2. Managing the product through to final disposal as specially managed industrial waste which is handled separately from general industrial waste and household waste.

#### (4) Prevention of surge current and electrostatic discharge

Laser diodes are most sensitive to electrostatic discharge among semiconductors. When a large current is passed through the laser diode for even an extremely short time, the strong light emitted from the laser diode promotes deterioration and then destruction of the laser diode. Therefore, note that surge current should not flow to the laser diode driving circuit from switches and others. Also, if the laser diode is handled carelessly, it may be destroyed instantly because electrostatic discharge is easily applied by a human body. Therefore, be extremely careful about overcurrent and electrostatic discharge.

(5) Use for special applications

This product is not designed or manufactured for use in equipment used under circumstances where failure may pose a risk to life and limb, or result in significant material damage, etc.

Consult your Sony sales representative when investigating use for medical, vehicle, nuclear power control or other special applications. Also, use the power supply that was designed not to exceed the optical power output specified at the absolute maximum ratings.

Package Outline Unit: mm

M-248 (LO-11)

